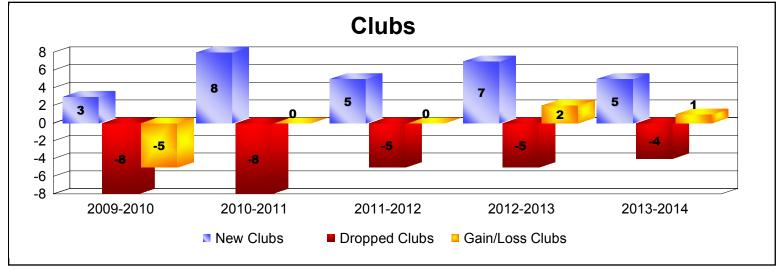
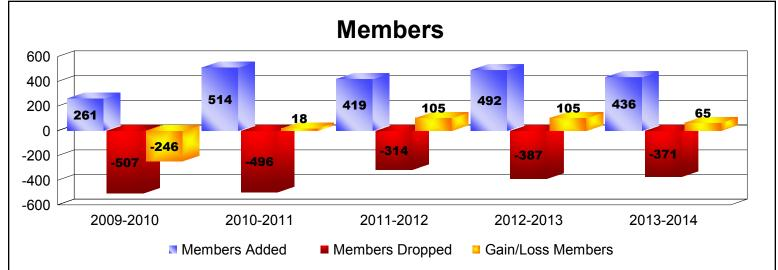
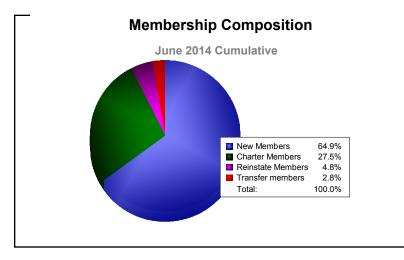
District 306 A2

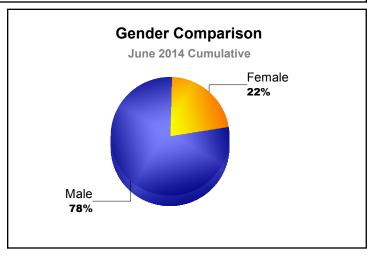
As of June 2014 Cumulative

Year	New Clubs	Dropped Clubs	Gain/ Loss Clubs	New Members	Charter Members	Reinstate Members	Transfer Members	Total Member Added	Total Members Dropped	Gain/ Loss Members
2009-2010	3	-8	-5	163	69	25	4	261	-507	-246
2010-2011	8	-8	0	257	173	69	15	514	-496	18
2011-2012	5	-5	0	273	105	27	14	419	-314	105
2012-2013	7	-5	2	270	192	23	7	492	-387	105
2013-2014	5	-4	1	283	120	21	12	436	-371	65
Average	6	-6	0	249	132	33	10	424	-415	9









MBR0065 Page 1 of 1 9/2/2014 12:31:01PM